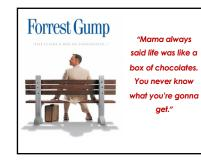
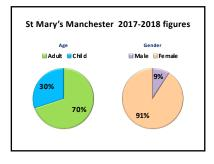
Working together in Sexual Assault Referral Centers Life is like a box of chocolates Dr Catherine White November 16th 2018



Vulnerability Victimisation Vulnerability

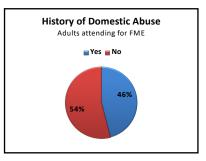


Mental	Health

Background prevalence UK 15%

68%


Saint Mary's SARC



LDSQ Lanning Doublity Browning Guestionnaire		
Manadi Ry Tanes Moleculu & Dones Poten	The Child and Adolescent Intellectual Disability Screening Questionnaire	
Autoritation (R	Karen McKensie & Donna Paston	8 Years + Child & Adult 7 questions Crisis worker pacity assessment

Learning Disability

UK Background prevalence	2.5%	
St Mary's SARC		
Adults	7.7%	
Children	4.3%	



Prevalence of NFS in St Mary's SARC cases 2017

ᢜᢜᢜᢜᢜᢜᢜᢜᢜᢜᢜᢜ

Non Domestic Abuse cases

1 in 16

Saint Mary's SARC Research on Child Sexual Exploitation

- Young person's advocate
 Caseload data collected
- Inclusion criteria: CSE case (or considered high risk) Greater Manchester case Attended for FME at St Mary's SARC ISVA follow-up at St Mary's SARC Over 4 calendar years (2013 – 2016)
- 216 cases met criteria

Demographic profile of CSE clients attending Saint Mary's SARC				
	Females (n=208)	Males (n=8)		
Age (years) Mean (Standard Deviation)	15.2 (1.5)	15.3 (1.6)		
Ethnicity				
White	175	6		
Black	7	0		
Asian	7	0		
White + Black	13	0		
White + Asian	3	0		
Unknown	3	0		
Learning difficulty/disability Yes	58 (28 %)	5		
No	148	3		
Unknown	2	3		
Mental health problem				
Yes	150 (72%)	8		
No	57	0		
Unknown	1	0		











What is our focus?













What is our focus?





ICE Ideas Concerns

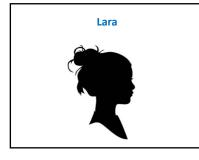
Expectations



"That's where the money is!"

"Always listen to the patient, they might be telling you the diagnosis"

Sir William Osler 1849-1919



The swab is not the job

- Focus
- Broad
- Whole person
- Quality

